

Hygienic Diaphragm Valve



# Experience the Future with EnviZion

The Biopharm industry relies on hygienic diaphragm valves for demanding process applications due to their unique balance of clean-ability, drain-ability and pressure/temperature capability. For more than 40 years the technology of these valves has changed very little. Advances in performance have been nominal as the basic design concept has remained the same: body, diaphragm, topworks, and four fasteners. This design requires experienced personnel and stringent maintenance practices to assure consistent, reliable valve performance. All while the industry is forced to increase productivity, extend preventative maintenance intervals, and reduce operating costs. ITT's breakthrough technology, the Pure-Flo<sup>®</sup> EnviZion<sup>™</sup> valve, sets a new standard for the future of hygienic diaphragm valves. The EnviZion valve is designed specifically to help customers install, operate, and maintain their valves more efficiently. This unique design provides a significant reduction in total cost of ownership while supporting the industries' goals to increase productivity, improve reliability and enhance clean-ability.









### Valve maintenance as easy as 1-2-3







3. Lift Bonnet off Studs

1. Unscrew Cover CCW

2. Rotate Bonnet

The EnviZion valve utilizes a breakthrough mount and turn design that allows for quick and easy valve disassembly.

- Tool-less maintenance no tools required for valve installation and diaphragm replacement, simplifying the maintenance process.
- Fasteners eliminated no more handling loose parts or accessing fasteners in tight spaces.
- Save time diaphragm changes reduced from an industry average of 23 minutes to 3 minutes, resulting in a 90% reduction in maintenance time.

# Reliable Sealing and Improved Cleanability with No Re-Torques

The EnviZion valve eliminates the effects of thermal cycling with an integrated thermal compensation system.

- Active sealing technology the constant force of the thermal compensation system provides a reliable seal that does not degrade over time (unlike other diaphragm valve designs that use passive sealing technology).
- No retorquing the seal is maintained over varying operating conditions, eliminating the need to adjust fasteners after thermal cycling.

The EnviZion valve improves clean-ability by reducing the potential for fluid entrapment.

• Diaphragm seal - the valve body and diaphragm create a seal on the leading edge of the D-section, preventing fluid from getting into areas which would be difficult to clean and possibly lead to process contamination.

Net result - reduced maintenance hours, commissioning costs and potential for system contamination.



# Total Cost of Ownership

The EnviZion valve platform was developed with one overarching goal – to reduce the customer's total cost of ownership (TCO). Costs associated with installation, validation, operation, and maintenance are significantly reduced with the EnviZion valve.

- Over 90% annual maintenance cost savings is achieved by reducing the time required to change diaphragms.
- No retorquing after thermal cycling reduces start up time and maintenance cost.
- Body seal reliability eliminates the potential for system contamination, which can save significant production time and lost revenue.
- Preventative maintenance intervals can be extended, saving time and cost.



# Cost Savings Example

Cost for Maintenance	Today's Valve	EnviZion Valve
Number of Diaphragm Changes Per Year	2	1
Diaphragm Replacement Time	23 Minutes	3 Minutes
Thermal Cycle Time	4 Hrs/System	0 Hrs/System
Time to Re-Torque Valve	5 Minutes	0 Minutes
Annual Diaphragm Replacement Time for 500 Valves	383 Hours	25 Hours
Total Annual Re-Torque Time	83 Hours	0 Hours
Total Annual Thermal Cycle Time	80 Hours	0 Hours
Total Annual Maintenance Time	547 Hours	25 Hours
Total Valve Related Annual Maintenance Cost*	\$82,000	\$3,750

Actual savings may vary depending on customer specific costs and protocols

\* \$150/hour rate

# **Over 90% Reduction in Maintenance Costs**



# Valve Bodies

#### Forged (2-Way)

Size: 0.5-2inch (DN15-50) End Connections: Tri-Clamp®, 16 O.D. Gauge Tubing, DIN 11850 Material: Tri-certified 316L stainless steel, sulfur controlled per ASME BPE (ASTM A182 grade 316L, S9, EN 10222-5 EN 1.4435, BN2) Dimensional Standards: USOD Tubing, DIN Patent



Wrought (Block Bodies)

Size: 0.5-2 inch (DN15-50) End Connections: Tri-Clamp<sup>®</sup>, 16 O.D. Gauge Tubing, Schedule piping (5, 10, 40), ISO, DIN 11850 Material: 316L stainless steel ASTM A479, A240, 316L



Special Alloys<sup>1</sup>: C22, C276, AL6XN Dimensional Standards: USOD Tubing, Pipe, ISO/DIN

1 Other materials available upon request Patent

### Surface Finishes

 $10 - 25 \text{ Ra}^*$  (.25 $\mu$ m - 0.6  $\mu$ m) Interior & exterior electropolish available \*25 Ra standard polish

# Topworks

#### **Manual Bonnet**

Type: ZH, ZHS (sealed) Size: .5-2 inch (DN15-50) Bonnet Material: Stainless steel Handwheel/Bonnet Cover: FDA 21CFR177.1660 compliant PES Corrosion Resistance: Resistant to common industry washdowns. Consult factory for specific chemical resistance.



Standard Features:

- Autoclavable
- Thermal compensation system
- Safety lock-pin
- Travel stop
- Visual position indication
- Weep hole

Patent

#### Actuated Bonnet

Type: ZA1, ZA2, ZA3, ZA1S (sealed), ZA2S (sealed), ZA3S (sealed) Size: .5-2 inch (DN15-50) Operating Modes: Fail Closed, Fail Open, Double Acting Actuator Material: Stainless steel Bonnet Material: Stainless steel Corrosion Resistance: Resistant to common industry washdowns. Consult factory for specific chemical resistance Standard Features:

- Autoclavable
- Thermal compensation system
- Safety lock-pin
- Visual position indication
- Weep hole

• 360 degree air port rotation (excludes .5" (DN15)) Patent



# Diaphragms

The EnviZion diaphragm has been developed to withstand the wear of today's production cycles and maintains a reliable seal, avoiding the risk of leakage and batch contamination. It combines advanced technology with proven materials that are used extensively in the Pharmaceutical and Biopharm industries.

Featuring a robust 2-piece construction, the EnviZion diaphragm utilizes the same modified PTFE material as the Pure-Flo series of valves with an enhanced EPDM backing cushion. The diaphragm design has been optimized to maximize sealing efficiency while minimizing stresses during operation. Material (2-Piece Construction):

Product Contact Surface: Modified PTFE Backing Cushion: Grade B1 EPDM Lot code traceable

#### **Regulatory Compliance:**

PTFE: 21CFR 177.1550 (a) EPDM Backing cushion: 21 CFR 177.2600 USP Class VI, Chapter <87>, <88> (70°C and 121°C) EMEA 410 compliant

PTFE Product Contact Surface EPD

EPDM Backing Cushion



Type: TMZ Patent

#### Temperature Rating:

-20°C to 165°C (-4°F to 329°F) -30°C to 140°C (-22°F to 285°F) for continuous steam -30°C to 150°C (-22°F to 302°F) for intermittent steam

# EnviZion Diaphragm Connection as easy as 1-2-3



1. Align diaphragm stud head with compressor slot



2. Push diaphragm stud into compressor slot



3. Rotate 90°











Valve	Valve Size		DN 15)	0.75″ (	(DN 20)	1" (D	N 25)	1.5" ([	ON 40)	2.0" ([	ON 50)
ΔF		100%	0%	100%	0%	100%	0%	100%	0%	100%	0%
Actuator Model		Fail Closed - Reverse Acting - Spring to Close Maximum Line Pressure (psi/(bar))									
ZA2/ZA2S		150 (10.3)	135 (9.3)	150 (10.3)	70 (4.8)	150 (10.3)	70 (4.8)	150 (10.3)	90 (6.2)	130 (9.0)	65 (4.5)
Actuator Model	Line Pressure			Air pr	Fail Open essure requ	- Direct Ac			/(bar))		
ZA1/ZA1S	20	45 (3.1)	45 (3.1)	45 (3.1)	45 (3.1)	45 (3.1)	45 (3.1)	32 (2.2)	35 (2.4)	42 (2.9)	50 (3.4)
ZA1/ZA1S	40	48 (3.3)	50 (3.4)	50 (3.4)	53 (3.7)	50 (3.4)	53 (3.7)	36 (2.5)	42 (2.9)	46 (3.2)	57 (3.9)
ZA1/ZA1S	60	51 (3.5)	54 (3.7)	54 (3.7	62 (4.3)	54 (3.7	62 (4.3)	40 (2.8)	49 (3.4)	50 (3.5)	64 (4.4)
ZA1/ZA1S	80	54 (3.7)	59 (4.1)	59 (4.1)	70 (4.8)	59 (4.1)	70 (4.8)	44 (3.0)	56 (3.9)	54 (3.8)	71 (4.9)
ZA1/ZA1S	100	57 (3.9)	63 (4.3)	63 (4.3)	79 (5.4)	63 (4.3)	79 (5.4)	47 (3.2)	63 (4.3)	59 (4.0)	78 (5.4)
ZA1/ZA1S	125	61 (4.2)	69 (4.8)	69 (4.8)	89 (6.1)	69 (4.8)	89 (6.1)	52 (3.6)	71 (4.9)	64 (4.4)	86 (5.9)
ZA1/ZA1S	150	65 (4.5)	75 (5.2)	75 (5.2)	100 (6.9)	75 (5.2)	100 (6.9)	57 (3.9)	80 (5.5)	69 (4.8)	95 (6.5)
Actuator Model	Line Pressure	Double Acting - Air to Open Air to Close Air pressure required to shut-off line pressure (psi/(bar))									
ZA3/ZA3S	20	30 (2.1)	30 (2.1)	30 (2.1)	30 (2.1)	30 (2.1)	30 (2.1)	17 (1.2)	18 (1.2)	27 (1.9)	27 (1.9)
ZA3/ZA3S	40	33 (2.3)	35 (2.4)	35 (2.4)	38 (2.6)	35 (2.4)	38 (2.6)	20 (1.4)	26 (1.8)	31 (2.1)	35 (2.4)
ZA3/ZA3S	60	36 (2.5)	39 (2.7)	39 (2.7)	47 (3.2)	39 (2.7)	47 (3.2)	23 (1.6)	35 (2.4)	34 (2.3)	44 (3.0)
ZA3/ZA3S	80	39 (2.7)	44 (3.0)	44 (3.0)	55 (3.8)	44 (3.0)	55 (3.8)	27 (1.9)	43 (3.0)	38 (2.6)	52 (3.6)
ZA3/ZA3S	100	42 (2.9)	48 (3.3)	48 (3.3)	64 (4.4)	48 (3.3)	64 (4.4)	30 (2.1)	51 (3.5)	41 (2.8)	61 (4.2)
ZA3/ZA3S	125	46 (3.2)	54 (3.7)	54 (3.7)	74 (5.1)	54 (3.7)	74 (5.1)	34 (2.3)	62 (4.3)	46 (3.1)	72 (5.0)
ZA3/ZA3S	150	50 (3.4)	60 (4.1)	60 (4.1)	85 (5.9)	60 (4.1)	85 (5.9)	38 (2.6)	72 (5.0)	50 (3.4)	83 (5.7)

# EnviZion Actuator Sizing

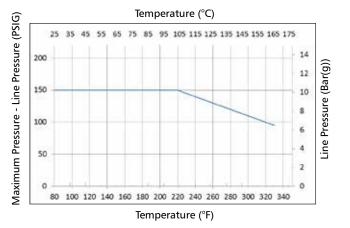
Note: Fail closed actuators require 90 psi (6 bar) instrument air to achieve full open with 0 psi/bar line pressure

### Cv/Kv Ratings for EnviZion Manual and Actuated valves

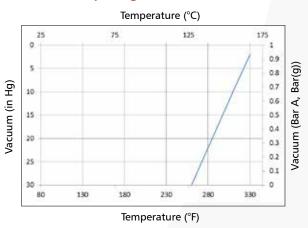
Size (in)	0.5" ([	ON 15)	0.75" (DN 20)		1" (DN 25)		1.5" ([	ON 40)	2" (DN 50)	
Cv/Kv	Cv	Kv	Cv	Kv	Cv	Kv	Cv	Kv	Cv	Kv
25% Open	1.4	1.21	3.9	3.37	4.4	3.81	6.3	5.45	9.1	7.88
50% Open	2.5	2.16	7.4	6.40	9.5	8.22	17.3	14.98	24.9	21.56
75% Open	2.9	2.51	9.6	8.30	12.4	10.73	29.4	25.45	42.7	36.97
100% Open	3	2.60	10	8.65	14	12.11	37.1	32.12	51.2	44.33

Cv units = GPM with 1 psi pressure drop across valve.  $Kv = m^3/hr$  with 1 Kg/cm<sup>2</sup> pressure drop across the valve

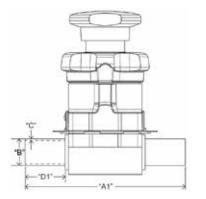
# Pressure/Temperature Recommendations

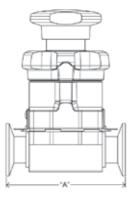


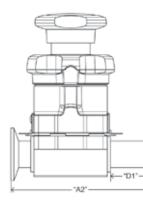
### EnviZion Diaphragms for Vacuum Service



# **Body Dimensions**







		Drain Angles									
В	В		A1	D1	A2	С		ISO DI			
End Connection Size		Overall Length	Overall Length	Weld Tangent	Overall Length	16 GA.	ANSI		DIN		
IN	DN	Tri Clamp	Extended BW	Extended BW	TC x BW	Extended BW					
	Forgings										
0.5″	DN15	3.5" (89)	5.22"(133)	1.5" (38)	4.36 (111)	.065	27°	TBD	TBD		
0.75″	DN20	4" (102)	6.00" (152)	1.5" (38)	5.00 (127)	.065	36°	TBD	TBD		
1″	DN25	4.5" (114)	6.00" (152)	1.5" (38)	5.25 (133)	.065	30°	TBD	TBD		
1.5″	DN40	5.5 (140)	7.08 (180)	1.5 (38)	6.3 (160)	.065	25°	TBD	TBD		
2″	DN50	6.25 (159)	7.42 (188)	1.5 (38)	6.84 (174)	.065	19°	TBD	TBD		

Note: Drain angle tolerances of +/-  $2^\circ$  will assure optimal drainability Dimensions in ( ) are mm

#### How to Specify an EnviZion Valve

EnviZion configuration numbers follow the same format as the Pure-Flo platform, with the exception of adding the ENV prefix in front of the figure number. In addition, codes have been established for manual bonnets, actuators, and diaphragms as noted below.

Platform		EnviZion	Actuated Bonnets	Diaphragms				
Code	Code Description		Code Description		Description			
ENV EnviZion		ZA1	EnviZion Zero torque Actuator - FO	TMZ	EnviZion modified PTFE diaphragm (FDA)/B1 backing			
EnviZion Manual Bonnets		ZA2	EnviZion Zero torque		cushion			
Code	Description		Actuator - FC (90#)					
ZH EnviZion Zero torque Manual		ZA3	EnviZion Zero torque	For more information on how to				
ZHS	EnviZion Zero torque Manual		Actuator – DA	order an EnviZion valve, see B.ENV-				
	sealed	ZA1S	EnviZion Zero torque Actuator - FO sealed	ORD.20	16-04.			
		ZA2S	EnviZion Zero torque					
			Actuator- FC (90#) sealed					
		ZA3S	EnviZion Zero torque					
			Actuator – DA sealed					

Figure Number Example: ENV-1-F-428L-6-0-0-TMZ-ZH

Description: 1" EnviZion manual valve, forged body, 16 gauge buttweld ends, 25 Ra interior polish with PTFE diaphragm with EPDM backing cushion



ENGINEERED FOR LIFE

Engineered Valves, LLC 33 Centerville Road Lancaster, PA 176031 717.509.2200 www.engvalves.com ITT Industries Ltd. Weycroft Avenue, Millwey Rise Industrial Estate Axminster, EX13 5HU United Kingdom Tel: +44 1297-639100 <sup>© 2016 ITT Enginered Valves, LLC</sup> Fax: +44 1297-630476



/alves, LLC B.E

B.ENV.en-US.2016-04